

FAIRFIELD CITY

SCHOOL SYSTEM SNAPSHOT: 2020 EDITION* 6405 Avenue D. | Fairfield, AL 35064 | (205) 783-6850

Superintendent

Dr. Regina D. Thompson

Board Members

Seth Goldman, Randal D. Smith, Dr. Donna Hall Mitchell, Elise M. McLin, Willie L. Rodgers, Jr.

By the Numbers

	Schools ¹	6
	Students/ADM ²	1,707
×	Free & Reduced Lunch	68%
	Community Eligibility Program	75%
	Number of Route Buses ³	7
_	State-Funded Buses ⁴	100%
	Students Bused	556
	Full-Time Employees	205
	Teachers	113
	Principals/ Assistant Principals	7
	Counselors	5
	Librarians	4
	Other Certified Employees	6
	Support Personnel	70

¹ Schools with enrollment, including Alternative and Career Technical Education



\$1,185,076

Cost of One Month's Operation 5

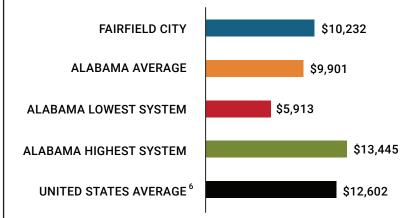


4.48

Number of Months Reserve Balance

Compare Your School System Total Par Pupil Expanditures (PDE)

Total Per-Pupil Expenditures (PPE)



Fairfield City

Per Pupil Expenditures

Federal PPE Rank 30
State PPE Rank 61
Local PPE Rank 51



Per Pupil Expenditures among 137 systems

OVERALL SYSTEM RANK 44

² Average Daily Membership

 $^{^{\}rm 3}$ Data collected in FY16 and used for FY18 funding

 $^{^{\}rm 4}$ Percent of school system bus fleet renewal eligible for state funding

 $^{^{\}rm 5}$ Calculation excludes Transportation Fleet Renewal and Public School Fund Capital Outlay

 $^{^{\}rm 6}$ 2017-2018 NEA Rankings of the States

School System Revenue

How was your school system funded?1

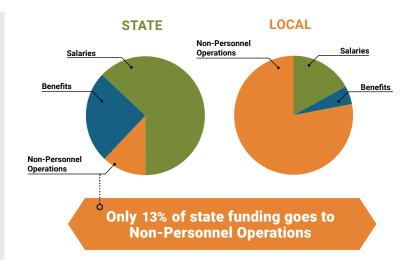


School System Spending

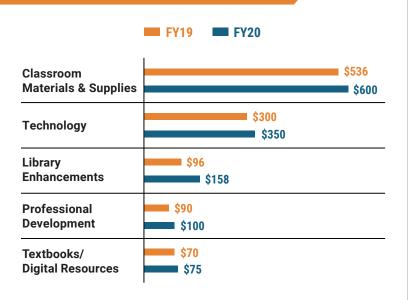
How did your school system spend state & local dollars?

	STATE SPENDING ^{2,3}	LOCAL SPENDING ²
Salaries	\$7,282,685	\$540,861
Benefits	\$2,882,897	\$165,233
Non-Personnel Operations	\$1,459,402	\$2,474,729
TOTAL	\$11,624,984	\$3,180,823

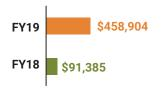
Revenues and expenditures may contain nominal variances



Instructional Support



Educational Advancement & Technology Fund



⁴These one-time supplemental funds may be used for repairs and deferred maintenance, classroom instructional supplies, insurance for facilities, transportation, technology and school safety measures.

System Debt

TOTAL DEBT⁵ **DEBT PER STUDENT** \$795,729 \$466

⁵The debt totals in system audit reports may differ due to audit adjustments



Sally Smith, J.D. **Executive Director**

Lissa Tucker, J.D. Director of Government Relations 43 South Jackson Street Montgomery, Alabama 36104

1-800-562-0601 | AlabamaSchoolBoards.org



² Does not include debt service or capital outlay

³ Includes 10-mill match